

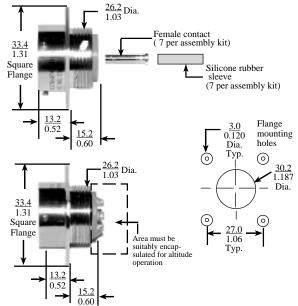
## 7 Pin Plug (male)



P/N 167-9708 Shielded version (shown)
P/N 167-9709 Non-shielded version
Cable Connector (Male). Bayonet coupling.
Operating Temperature: -55°C to +105°C
Cable Type (Shielded version): Individually shielded
type'L' cable P/N 167-9346
Cable Type (Non-shielded Version): 0.080 Dia. FEP wire
P/N 167-9543
Plug assembly instructions (non-shielded version only)
General Specifications

Bulk cable ordering and specifications

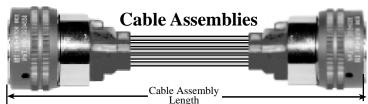
## 7 Pin Receptacles (Female) Front Mount



P/N 178-8741 Kit. Front Mount/Box Flange (shown top) Plastic insulator and loose contacts. 7 female contacts

**P/N 167-9712** Front Mount/Box Flange (shown bottom) Plastic insulator. Contacts molded in place. 7 female contacts

Operating Temperature: -55°C to +105°C Mating Connectors: Mates all bayonet coupled Series 1807 Plugs and Plug cable assemblies Insulator Material: Plastic <u>Kit assembly instructions</u> <u>General Specifications</u>

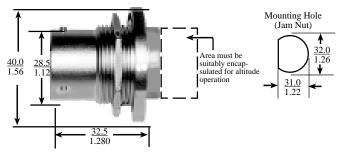


	Lengui
	<b>Double Ended Cable Assemblies</b>
<b>P/N 167-9715</b> 7 g	bin cable assembly shielded (shown)
<b>P/N 167-9716</b> 7 g	bin cable assembly non-shielded (not shown)
	Single Ended Cable Assemblies
<b>P/N 167-9718</b> 7 g	bin cable assembly shielded (not shown)
<b>P/N 167-9719</b> 7 p	bin cable assembly non-shielded (not shown)
Altitude Rated (up to 70,000 Ft.)	
Operating temperature: -55°C to +105°C	
Cable Type: Shielded version uses individual shielded 0.080	
type 'L' cable P/N 167-9346. Non-shielded version uses 0.080	
Dia. FEP wire <b>P/N 167-9543</b>	
Mating Connectors: Mates all series 1807 bayonet receptacles	
Bulk cable: Ordering and specifications	

General Specifications

Ordering: See cable assembly ordering information below

## 7 Pin Receptacle (female)



**P/N 167-8666** Sealed. Rear mount/Jam nut receptacle Insulator: Plastic

Altitude Rating: Up to 70,000 Ft. Operating Temperature: -55°C to +105°C Pressure: Helium leak tested at 1 atmosphere differential pressure. Leakage not to exceed 1 X 10<sup>-6</sup> cc/sec. He. Assemblies are 100% leak tested. Mating Connectors: Mates all bayonet coupled series 1807 plugs and plug cable assemblies <u>General Specifications</u>

Cable Assembly Ordering information Order by Part Number Use "F" for feet, "N" for inches. Example: Cable Assembly 178-7034 10 feet 8 inches in length, is ordered as **P/N 178-7034-10F-8N**